

Front view



Operation indicator light









1" Pulse Valve


- Located behind air tank -
- Controls the pulse cleaning of the filters; when the **manual pulse button** is pressed when the power is off.





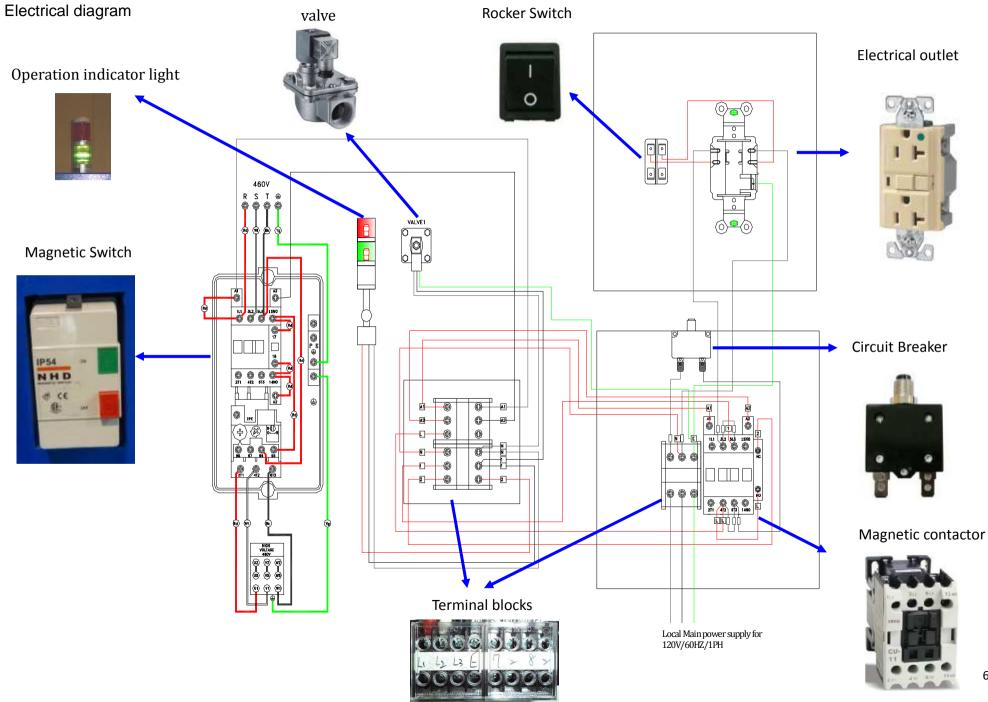


(2) Air tool port connection to motive 3/4" pulse valve



Motive 3/4" Pulse Valve

- Shuts off the air tool ports when the interlock control shuts off.



6 Version D